## 2010-2011 GMT Reports for District (or Undistricted) District 305 S1

-100

-200

-300

-400

-500

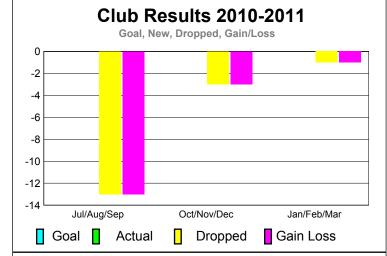
-600

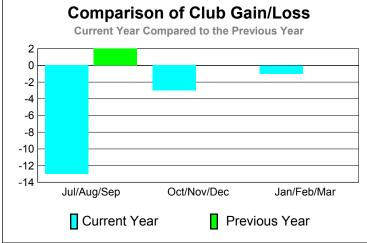
Jul/Aug/Sep

Current Year




		<u>Club</u> <b>201</b>		<u>Clubs</u> 2009-2010	
Month	New Club <u>Goal</u>	Actual New <u>Clubs</u>	Actual Dropped <u>Clubs</u>	Gain/ Loss of <u>Clubs</u>	Gain/ Loss of <u>Clubs</u>
Jul/Aug/Sep	0	0	-13	-13	2
Oct/Nov/Dec	0	0	-3	-3	0
Jan/Feb/Mar	0	0	-1	-1	0
Totals	0	0	-17	-17	2

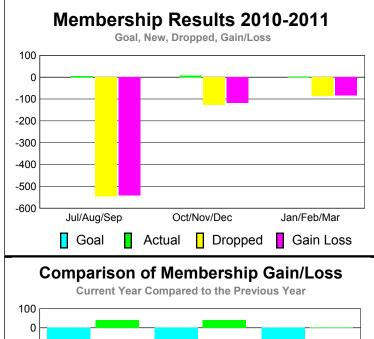




## YTD Status Quo Clubs 2010-2011



	<u>N</u>	<u> Aember</u>	<u>Membership</u>					
		201	2009-2010					
	Net	Actual	Actual	Gain/	Gain/			
M 41-	Memb	New	Dropped	Loss of	Loss of			
Month	<u>Goal</u>	<u>Memb</u>	<u>Memb</u>	<u>Memb</u>	<u>Memb</u>			
Jul/Aug/Sep	0	5	-546	-541	40			
Oct/Nov/Dec	0	8	-126	-118	41			
Jan/Feb/Mar	0	3	-87	-84	-2			
Totals	0	16	-759	-743	79			



## **Gender Comparison 2010-2011**

Oct/Nov/Dec

Jan/Feb/Mar

Previous Year

